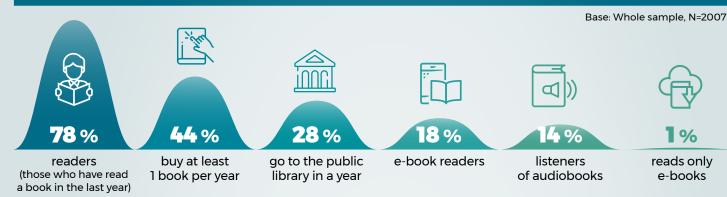
Readers and reading in Czechia (population aged 15+)



Attitudes to reading

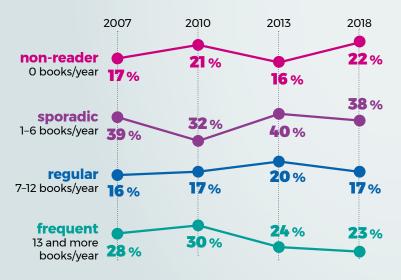
In the Czech population we can currently find:




"There would be no knowledge without books." (man 45-54 years)

Different types of readers over the years

Base: Whole sample, N (2007)=1551, N(2013)=1584, N (2018)=2007



"It's probably bad not to read books, I will try to change it." (man 55-64 years) How many books on average do they read per year?



*Those who have read a book in the last year.

Selection and ways of acquiring books

Ways of acquiring printed books^{*} / an average number of books acquired in the following way (in the last year)

Base: *Those who at least occassionaly read printed books, N=1553. **Those who acquired printed books in the following ways, N=various



Family, school, library

Reading aloud in childhood

Base: Whole sample, N=2007



46 % current non-readers



Books as a gift

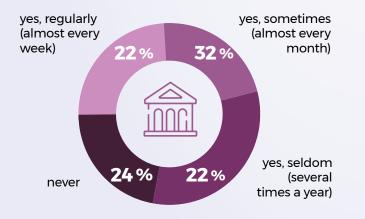
Base: Whole sample, N=2007

of respondents were given books as a gift at least occasionally in their childhood



Did we go to the public library as children?

Base: Whole sample, N=2007



Reading aloud to children

Base: Parents and grandparents, N=1438

parents and grandparents F 73% read aloud to their children or grandchildren at least occassionaly 58 % men 86 % women 81 % readers 46 % non-readers



"Encourage parents to read to their children." (woman aged 65+)

Attitude to compulsory school reading in childhood

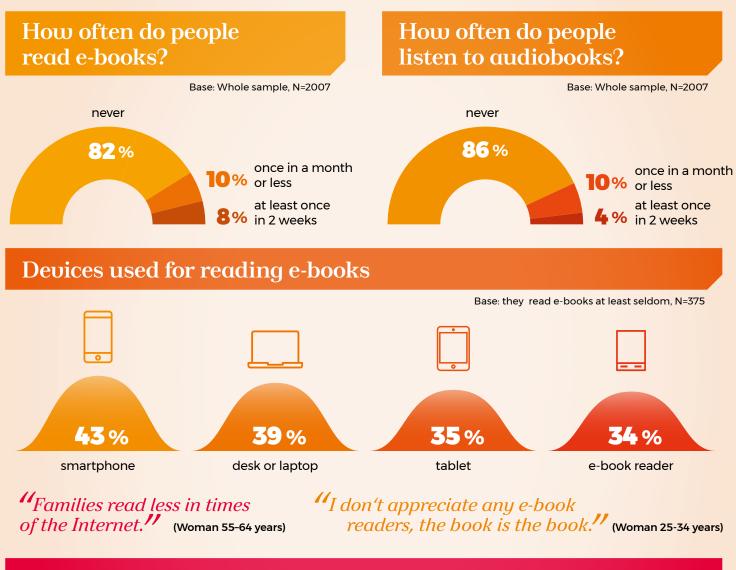
Base: Whole sample, N=2007

¹¹They should read more interesting books in school. They don't enjoy reading the prescribed books and thus reading becomes boring for them." (woman, 35-44 years)



"There should be more space *in school for kids to express* their opinion on books." (man 15-24 years)

e-Books and audiobooks



The most common ways of acquiring e-books in the last year



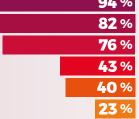
Public libraries

Visiting the public library in the last year



What do we think about libraries?

94 % They enable the access to resources and books, which people don't have at home



82% They are important educational institutions

76 % They are the right place for studying

43 % They are an attractive place to spend one's free time

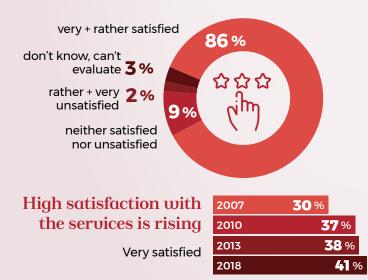
- **40**% Going to the library is not cool nowadays
 - % They are pointless in the time of the Internet

"I find it necessary for libraries to keep functioning and developing." (man 45-54 years)

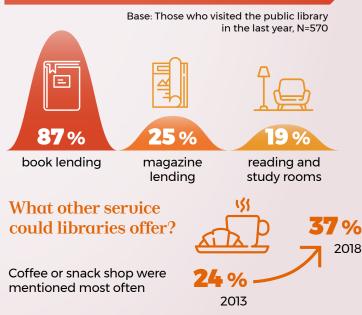
Base: Whole sample, N=2007

Satisfaction with the offer of books and services

Base: Those who visited the public library in the last year, N=570



TOP 3 most used library services

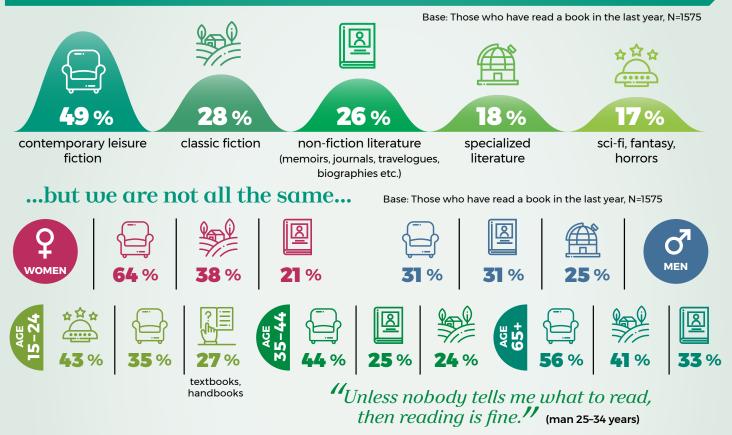


Base: Those who visited the public library in the last year, N (2007)=621, N (2010)=588, N (2016)=509, N(2018)=570

Base: Whole sample, N (2013)=1584, N (2018) = 2007

Popular recent literature

What do we prefer to read?



Most popular authors

Base: Those who have a most favourite author, N=540

E. M. Remarque Danielle Steel JO NESDØ J. K. Rowling Michal Viewegh Stephen King Agatha Christie

Most popular books

Base: Those who have a most favourite book, N=522

Harry Potter The Good Soldier Schweik Vinnetou ⁵⁰ Shades of Grey trilogy Lord of the Rings The Egg and I

Source: Survey of Readers and reading in 2018, National Library/Nielsen Admosphere, general population aged 15+, N=2007, May-June 2018. The Survey was conducted by means of personal computer-aided interviewing (CAPI). Data from surveys Readers and reading 2007, 2010, 2013. National Library.







MINISTRY OF CULTUR CZECH REPUBLIC



